energy for this combination is required because, in attaining the transition state for reaction, one or both radicals must be distorted from a strongly preferred planar geometry. However, the small magnitude of the energy barrier to combination in a radical in which the spin density at the  $\alpha$  carbon is about as low as that in triphenylmethyl<sup>39</sup> serves to confirm our view<sup>3</sup> that radical lifetimes generally depend very much more on steric than on electronic factors.

Acknowledgment. We are extremely grateful to Drs. A. R. Gregory and K. F. Preston for helping us with the INDO calculations.

## **References and Notes**

- (1) Issued as NRCC No. 15071. Part XXII: B. Maillard and K. U. Ingold, J. Am. Chem. Soc., preceding paper in this issue.
- NRCC Postdoctorate Fellow, 1973-1975.
- G. D. Mendenhall, D. Griller, and K. U. Ingold, *Chem. Br.*, **10**, 248 (1974);
   D. Griller and K. U. Ingold, *Acc. Chem. Res.*, in press.
   R. W. Fessenden and R. H. Schuler, *J. Chem. Phys.*, **43**, 2704 (1965).
- (5) C. Hesse, N. Leray, and J. Roncin, Mol. Phys., 22, 137 (1971).
- (6) A. A. Bichutinski, A. I. Prokofév, and V. A. Shabalkin, Russ. J. Phys. Chem. (Engl. Transl.), **38**, 534 (1964). (7) H. Fischer, Z. Naturforsch., Teil A, **19**, 866 (1964).
- (8) J. T. Pearson, P. Smith, and T. C. Smith, Can. J. Chem., 42, 2022 (1964).
- (9) C. Corvaja, H. Fischer, and G. Giacometti, Z. Phys. Chem. (Frankfurt am Main) 45, 1 (1965). (10) H. Helfter and H. Fischer, Ber. Bunsenges. Phys. Chem., 73, 633
- (1969).
- S. Weiner and G. S. Hammond, J. Am. Chem. Soc., 90, 1658 (1968)

- (11) S. Weiner and G. S. hammond, J. Am. Chem. Soc., 30, 10801.
  (12) S. A. Weiner and G. S. Hammond, J. Am. Chem. Soc., 91, 986 (1969).
  (13) R. Livingston and H. Zeldes, J. Magn. Reson., 1, 169 (1969).
  (14) S. Brumby, Z. Naturforsch., Teil A, 25, 12 (1970).
  (15) H. G. Benson, A. J. Bullock, A. Hudson, and R. A. Jackson, Mol. Phys., 210 (1971). 20, 713 (1971).

- (16) A. T. Bullock, G. M. Burnett, and C. M. L. Kerr, Eur. Polym. J., 7, 1011 (1971).
- (17) P. Smith and R. D. Stevens, J. Phys. Chem., 76, 3141 (1972).
  (18) P. Smith, D. W. House, and L. B. Gilman, J. Phys. Chem., 77, 2249 (1973).
- (19) R. A. Kaba, Ph.D. Thesis, Duke University, 1974; Diss. Abstr. Int. B, 35,
- 158 (1974); Order No. 74–13, 481. (20) P. Smith, R. A. Kaba, and J. T. Pearson, *J. Magn. Reson.*, **17**, 20 (1975). (21) P. Smith, R. A. Kaba, T. C. Smith, and P. B. Wood, *J. Phys. Chem.*, in press.
- (22) K. Adamic, D. F. Bowman, T. Gillan, and K. U. Ingold, J. Am. Chem. Soc., 93, 902 (1971).
- (23) This solid had mp >300° and is presumably a polymeric species; see, e.g., ref 31 and S. Trofimenko, J. Org. Chem., 28, 217 (1963). (24) M. H. Khundkar and M. Mosihuzzaman, Pak. J. Sci. Ind. Res., 8, 125
- (1965)(25) J. K. H. Inglis, "Organic Syntheses", Collect. Vol. I, Wiley, New York,
- N.Y., 1941, p 254.
- (26) B. B. Corson, R. W. Scott, and C. E. Vose, ref 25, p 179
- (27) A. R. Surrey, "Organic Syntheses", Collect. Vol. III, Wiley, New York, N.Y., 1955, p 535.
   (28) J. P. Ferris and L. E. Orgel, *J. Org. Chem.*, **30**, 2365 (1965).
   (29) R. A. Carboni, "Org. Syntheses", Collect. Vol. IV, Wiley, New York, N.Y. 1962, p 97.
- N.Y., 1963, p 877.
- (30) S. Trofimenko, E. L. Little, Jr., and H. F. Mower, J. Org. Chem., 27, 433 (1962).
- (31) L. Birkenback and K. Huttner, Ber., 62B, 153 (1929).
- (32) P. A. Dobosch, Quantum Chemistry Program Exchange, Indiana University, Bloomington, Ind., Program 141.
- (33) The parameterization used was that of INDO I; see A. R. Gregory,
- (a) The particular basic was was was was an activated by the particular basic and t
- (35) L. Kaplan in "Free Radicals", Vol. II., J. K. Kochi, Ed., Wiley, New York, N.Y., 1973, Chapter 18.
- (36) T. Koenig, T. Balle, and W. Snell, J. Am. Chem. Soc., 97, 662 (1975).
- (37) R. W. Fessenden, J. Phys. Chem., 71, 74 (1967).
   (38) P. J. Krusic, P. Meakin, and J. P. Jesson, J. Phys. Chem., 75, 3438 (1971).
- (39) K. Schreiner, A. Berndt, and F. Baer, *Mol. Phys.*, 26, 929 (1973).
   (40) In the gas phase, the rate constants for the combination of ·CH<sub>3</sub> and of Vol. I, J. K. Kochi, Ed., Wiley, New York, N.Y., 1973, Chapter 1.

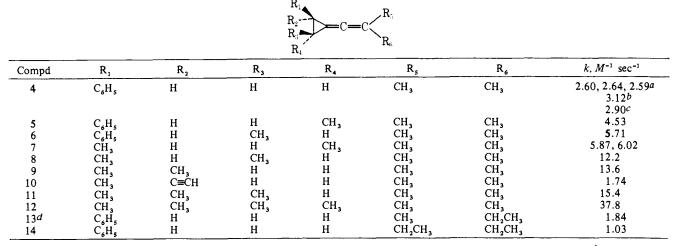
# Analysis of the Reactivity of Alkenylidenecyclopropanes in Cycloaddition Reactions

Daniel J. Pasto,\* John K. Borchardt, Thomas P. Fehlner, Harry F. Baney, and Maurice E. Schwartz

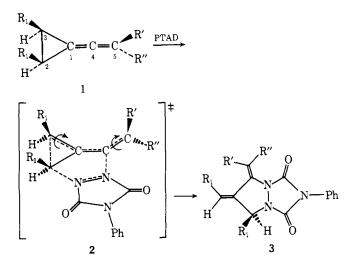
Contribution from the Department of Chemistry, University of Notre Dame, Notre Dame, Indiana 46556. Received April 2, 1975

Abstract: The second-order rate constants for the cycloaddition reactions of substituted alkenylidenecyclopropanes with 4phenyl-1,2,4-triazoline-3,5-dione (PTAD) in dichloromethane have been measured and found to fall in the range of  $\sim$ 2 to ~40  $M^{-1}$  sec<sup>-1</sup>. The reaction of 2-phenylisobutenylidenecyclopropane with PTAD is characterized by  $\Delta H^{\ddagger} = 9.6 \pm 1.5$ kcal/mol and  $\Delta S^{\dagger} = -23 \pm 3$  eu. Methyl groups attached to the three-membered ring increase the reactivity of the alkenylidenecyclopropanes, while unsaturated groups, such as phenyl and ethynyl, lead to reductions in reactivity. In the unsymmetrically substituted 2,2-dimethyl- and 2,2,3-trimethylisobutenylidenecyclopropane, the dominant mode of attack by PTAD occurs at the most highly methylated ring carbon atoms. The reactivity and mode of reaction of the substituted alkenylidenecyclopropanes with PTAD is discussed in terms of the ionization potentials of the HOMO's and the results of CNDO calculations and frontier molecular orbital theory. The detailed analysis of the cycloaddition reaction leads to the conclusion that the cycloaddition is concerted and occurs via a very early transition state which is orbitally controlled.

Recent investigations in our laboratories of cycloaddition reactions of cyclopropane-containing compounds have revealed rather dramatic differences in reactivity and mode of reaction. Whereas alkenylidenecyclopropanes (1) react rapidly with 4-phenyl-1,2,4-triazoline-3,5-dione (PTAD) to produce adducts of general structure 3,<sup>2</sup> methylenecyclopropanes<sup>3</sup> and vinylcyclopropanes,<sup>4</sup> which represent partial structures within 1, react slowly to produce [2 + 2] cycloadducts or "ene" products. In order to account for the unusual reactivity of 1 with PTAD, a concerted cycloaddition mechanism involving interaction of the four  $\pi$  and two  $C_2-C_3 \sigma$  electrons of 1 with the two  $\pi$  electrons of PTAD, as illustrated in 2, was proposed.<sup>2</sup> Subsequent stereochemical studies were fully consistent with the process represented in 2.5 We wish now to report the results of a kinetic study of the reaction of substituted alkenylidenecyclopropanes with PTAD, and an analysis of the kinetic and product distribution data in terms of ionization potentials and AO coefficients in the HOMO's as determined by photoelectron (PE) spectroscopic studies and CNDO calculaTable I. Second-Order Rate Constants for the Reaction of PTAD in Dichloromethane at 29° with



<sup>a</sup> Duplicate runs at 1.8:1 alkenylidenecyclopropane–PTAD ratio. Unless otherwise noted ~1.5:1 reactant ratios were used. <sup>b</sup> 3.8:1.0 4–PTAD ratio. <sup>c</sup> 6.5:1.0 4–PTAD ratio. <sup>d</sup> As a 1:1 mixture of diastereoisomers.



tions. A detailed analysis of the bonding in alkenylidenecyclopropanes as derived from PE studies and CNDO calculations appears in the following article.<sup>6</sup>

#### Results

The rates of reactions of substituted alkenylidenecyclopropanes with PTAD in dichloromethane at 29° were followed using a stopped-flow kinetic apparatus. Because initially formed 1:1 adducts can in some cases react more slowly to form 2:1 adducts, rate constants were calculated from data to less than 30% consumption of the PTAD. Excellent linear second-order plots were obtained in all cases. The second-order rate constants for the reactions of variously substituted alkenylidenecyclopropanes are given in Table I. Table II lists second-order rate constants for the reaction of 2-phenylisobutenylidenecyclopropane (4) with PTAD in dichloromethane at various temperatures.  $\Delta H^{\ddagger}$ and  $\Delta S^{\ddagger}$  are calculated to be 9.6 ± 1.5 kcal/mol and -23 ± 3 eu. Table III lists rate constants for the reaction of 4 with PTAD in solvents which were shown not to react with PTAD at rates comparable to 4.

For comparison purposes, attempts were made to measure the rate of reaction of PTAD with a conjugated diene. Attempts to measure the rate of reaction with cyclopentadiene were not successful; the rate of reaction being too fast to measure under our experimental conditions. The rate of reaction of *trans*-1,3-pentadiene could be followed and gave a second-order rate constant of 803  $M^{-1}$  sec<sup>-1</sup>.

 Table II.
 Second-Order Rate Constants for the Reaction of 4 with

 PTAD at Various Temperatures

Temp, °C	$k, M^{-1} \sec^{-1}$		
29	2.77ª		
15	0.74		
7.2	0.59		
-17.5	0.133		
-20.7	0.108		

<sup>a</sup> Average of values given in Table I.

Table III. Rate Constants for the Reaction of 4 with PTAD in Various Solvents at  $29^{\circ}$ 

Solvent	$k, M^{-1} \text{ sec}^{-1}$		
CHCl,	5.4		
CH <sub>2</sub> Cl <sub>2</sub>	2.6-3.1		
CH <sub>3</sub> CN	0.33		
CH <sub>3</sub> COCH <sub>3</sub>	0.09		

#### Discussion

Analysis of the data provided in the previous section reveals several very interesting trends. The cycloaddition reactions of alkenylidenecyclopropanes with PTAD are very facile reactions. The very low  $\Delta H^{\ddagger}$  is consistent with a concerted reaction, and is suggestive of a very early transition state.<sup>7</sup> A two-step cycloaddition process via a dipolar intermediate is definitely ruled out by the observed effect of solvent polarity on reaction rate (Table III). The rate of cycloaddition decreases with increasing solvent polarity. In the transition state the polar nature of PTAD has been diminished in its partial conversion to the urazole ring in the product.

The type and number of groups attached to the threemembered ring have a pronounced effect on the rate of reaction. Unsaturated groups (e.g., aryl and ethynyl) attached to the three-membered ring retard the rate of reaction, while alkyl groups accelerate the rate of cycloaddition in spite of apparently large steric effects imposed by the methyl groups on the approach of the PTAD to  $C_2$  (or  $C_3$ ).

The origin of the rate-accelerating effect produced by methyl groups attached to the three-membered ring may be gained from the results of photoelectron spectroscopic measurements, and the results of CNDO calculations and frontier molecular orbital (FMO) theory.<sup>8</sup> The lowest vertical ionization potentials of the alkenylidenecyclopropanes (corresponding to the HOMO's) decrease with increasing meth-



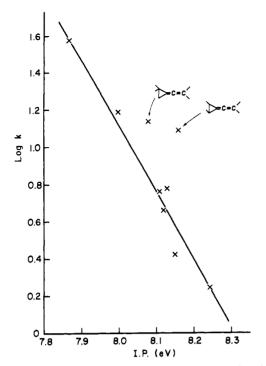
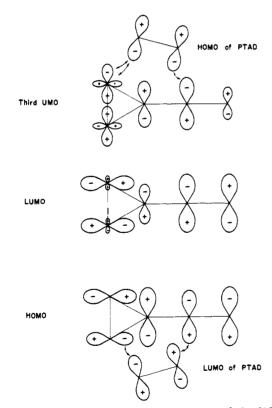


Figure 1. Plot of log k vs. ionization potential of the HOMO's of the alkenylidenecyclopropane.



**Figure 2.** Illustration of the symmetry properties of the HOMO, LUMO, and third UMO of an alkenylidenecyclopropane and FMO orbital interactions with the HOMO and LUMO of PTAD.

yl substitution on the three-membered ring (see Table IV), and a plot of log k vs. these ionization potentials is reasonably linear (Figure 1). The *cis*-2,3-dimethyl compound **8** deviates appreciably from the plot, the larger rate constant undoubtedly arising from release of steric strain on going to the transition state.

All of the methylated alkenylidenecyclopropanes have been examined by photoelectron spectroscopy and CNDO-

Table IV. Photoelectron Ionization Potentials of HOMO's of Alkenylidenecyclopropanes

Substituents on three-membered ring	Vertical IP, eV	$k, M^{-1}$ sec <sup>-1</sup>
2,2-CH <sub>3</sub> , C≡CH (10)	8.23	1.74
cis.2,3-(CH,), (8)	8.16	12.2
$2-C_{6}H_{5}(4)$	8.15	2.77a
trans-2,3-(CH <sub>3</sub> ) (7)	8.13	5.94a
trans-2-CH <sub>3</sub> -3-C <sub>6</sub> H <sub>5</sub> (5)	8.12	4.53
$cis-2-CH_{3}-3-C_{6}H_{5}$ (6)	8.11	5.71
2,2-(CH <sub>3</sub> ) <sub>2</sub> (9)	8.08	13.6
$2,2,3-(CH_3)_3$ (11)	8.00	15.4
$2,2,3,3-(CH_3)_4$ (12)	7.87	37.8

<sup>a</sup> Average of values given in Table I.

Table V. CNDO Calculated Energies of HOMO's and the Third UMO's in Alkenylidenecyclopropanes<sup>a</sup>

Compound	HOMO, eV	Third UMO, eV	$\Delta E$ , eV	Log k
trans-2,3-(CH <sub>3</sub> ) <sub>2</sub> (7)	-10.3850	+7.6867	18.0717	0.774
cis-2,3-(CH <sub>3</sub> ), (8)	-10.3441	+7.5915	17.9356	1.086
$2,2-(CH_3)_2$ (9)	-10.3196	+7.5398	17.8594	1.134
2,2,3-(CH <sub>3</sub> ), (11)	-10.1646	+7.4501	17.6147	1.188
2,2,3,3-(CH <sub>3</sub> ) <sub>4</sub> (12)	-10.0259	+7.2624	17.2883	1.577

<sup>a</sup> For details of assumed bond lengths and geometries, see ref 6.

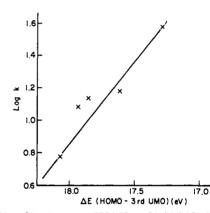
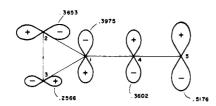


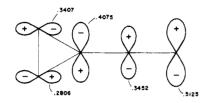
Figure 3. Plot of log k vs.  $\Delta E$  (HOMO – third UMO) for the methylated alkenylidenecyclopropanes 7, 8, 9, 11, and 12.

SCF-MO calculations.<sup>6</sup> In all cases the HOMO's are derived by interaction of the C<sub>4</sub>-C<sub>5</sub>  $\pi$  system with the Walsh orbitals of the three-membered ring, as illustrated in Figure 2. The LUMO's of the alkenylidenecyclopropanes are formed by interaction of the C<sub>4</sub>-C<sub>5</sub>  $\pi$  system with a Walsh orbital, but they do not have the correct symmetry for interaction of  $C_2$  (or  $C_3$ ) and the in-plane p orbital at  $C_4$  with the HOMO of PTAD according to the FMO approach to concerted reactions<sup>8</sup> (see Figure 2). The unoccupied MO of appropriate symmetry for interaction is the third lowest unoccupied MO (see Figure 2) (the  $\pi^*$  MO of the C<sub>1</sub>-C<sub>4</sub> bond lies between the LUMO and this MO). According to the CNDO calculations, the energy difference between the HOMO and the third UMO decreases as the number of methyl groups attached to the three-membered ring increases (see Table V). From the FMO approach,<sup>8</sup> this is consistent with the observed increase in rate of reaction with increased methyl substitution (see Figure 3).

The rate retarding effect produced by the phenyl and ethynyl groups (compare the rates of reaction of 5 and 6with 7 and 8, and 10 with 9 in Table I) is due to the inductive electron withdrawing properties and not to a conjugative or resonance interaction of the unsaturated groups with the three-membered ring. These results are consistent with



HOMO of 2,2 - Dimethylisobutenylidenecyclopropone



HOMO of 2.2.3 - Trimelhylisabulenylidenecyclopropane

Figure 4. Coefficients of the AO's comprising the HOMO's of 11 and 12.

a recent theoretical analysis by Wilcox and coworkers of the ineffectiveness of the cyclopropyl group in transmitting substituent effects.<sup>9</sup> The PE spectra of 7 and 8 similarly indicate very little interaction between the phenyl group with the three-membered ring.<sup>6</sup>

Analysis of the product distributions derived from the unsymmetrically substituted dimethyl and trimethyl compounds 9 and 11 reveals that the major product in each case is formed by attack of PTAD at the most highly substituted ring carbon (>95% with 9 and 65% with 11). This behavior is understood by analysis of the orbital coefficients of the HOMO's of 9 and 11 (see Figure 4). In both cases the coefficients of the AO's forming the Walsh-type orbital are higher at the most highly substituted carbon atom. From the FMO analysis of concerted reactions, the larger the coefficients of the interacting orbitals, the stronger the interaction and the more favorable the reaction.<sup>8</sup> The greater preference for attack at the most highly substituted ring carbon of 9 relative to that in 11 must arise from the greater difference between the coefficients at  $C_2$  and  $C_3$  in 9 (0.1087) relative to that in 11 (0.0601). These cycloaddition reactions, therefore, are highly orbitally controlled, occurring via very early transition states in which steric inhibition to attack by the dienophile is not particularly important.

Substitution of methyl by ethyl on the allene chromophore produces a slight rate decrease (compare rates of reaction of 4. 13 and 14 in Table I). This modest decrease in rate may be due either to steric inhibition to attack on the in-plane p orbital at  $C_4$ , or to increased steric strain in the transition state due to the rotations of the groups attached to  $C_2$  (or  $C_3$ ) and  $C_5$  into a common plane in the product. Because all the other data point to a very early transition state, we feel that the former explanation is probably correct.

The rate data presented herein indicate that alkenylidenecyclopropanes are quite reactive toward concerted cycloaddition; however; a quantitative reactivity comparison with conjugated dienes has not been made previously. We have measured the rate constant for the reaction of trans-1,3-pentadiene with PTAD ( $k = 803 M^{-1} \text{ sec}^{-1}$ ) and find a difference in reactivity of  $\sim$ 20-300. One cannot help but be surprised by the high reactivity of alkenylidenecyclopropanes in these cycloaddition reactions. However, because of the tendency of alkenylidenecyclopropanes to undergo thermal rearrangement to bisalkylidenecyclopropanes<sup>10,11</sup> and the lower reactivity of other dienophiles relative to PTAD, we have not been able to effect cycloaddition of 4 with less reactive dienophiles.

## **Experimental Section**

Preparation of Alkenylidenecyclopropanes. Alkenylidenecyclopropanes 13 and 14 were prepared according to the procedure of Hartzler<sup>12</sup> involving generation of the appropriate allenecarbene from the corresponding propargyl chloride (all other alkenylidenecyclopropanes have been reported previously) with potassium tertbutoxide in the presence of styrene.

13: bp 38-41° (0.55 mm); ir (cap. film) 2010 cm<sup>-1</sup>; NMR (1:1 mixture of E and Z isomers)  $\delta$  0.89 (2 t's,  $\Delta \delta = 0.011$  ppm, J =7.1 Hz), 1.37 (2 X portions of AMX systems,  $\Delta \delta = 0.053$  ppm, J = 5.3, 6.9 Hz), 1.65 (2 s's,  $\Delta \delta$  = 0.01 ppm), 1.84 (2 M portions of AMX systems,  $\Delta \delta \approx 0.01$  ppm), 2.71 (2 A portions of AMX systems,  $\Delta \delta = 0.012$  ppm, J = 8.7, 5.3 Hz), 7.25 (s, Ar H).

14; bp 92-94° (3.5 mm); ir (cap. film) 2010 cm<sup>-1</sup>; NMR  $(CDCl_3) \delta 1.02 (t, J = 7.3 Hz), 1.55 (dd, X portion of an AMX)$ system, J = 5.3, 7.0 Hz), 2.07 (q, J = 7.3 Hz, overlaps M portion of AMX system), 2.87 (dd, A portion of an AMX system, J = 5.3, 8.6 Hz), 7.22 (s, Ar H).

Preparation of 2-Ethynyl-2-methylisobutenylidenecyclopropane (10).<sup>13</sup> To 16.8 g of potassium tert-butoxide in 100 ml of benzene and 25 ml of 2-methyl-2-propanol was added 15.3 g of 3-chloro-3methyl-1-butyne. Normal work-up<sup>12</sup> followed by fractional distillation of the product gives 10 (12% as a pale yellow liquid): bp 55-56.5° (18 mm); ir (cap. film)  $\nu_{\equiv C-H}$  3292 cm<sup>-1</sup>,  $\nu_{C \equiv C}$  2116 cm<sup>-1</sup>,  $\nu_{C=C=C}$  2037 cm<sup>-1</sup>; NMR (CDCl<sub>3</sub>)  $\delta$  1.42 (s, 3H), 1.53 (d, J = 7.3 Hz, 1 H), 1.77 (s, 3 H), 1.80 (s, 3 H), 1.84 (d, J = 7.3 Hz, 1 H), 1.99 (s, 1 H).

Measurement of Rates of Reaction of Alkenylidenecyclopropanes with PTAD. Solutions of the alkenylidenecyclopropanes ( $\sim 10^{-2}$ M) and PTAD (~7  $\times$  10<sup>-3</sup> M) in the appropriate solvent were prepared. The rates of reactions were measured using a Durram stopped-flow kinetic apparatus monitoring the disappearance of PTAD at 542 nm (cCH2Cl2 232).14 Second-order rate constants were calculated in the normal manner from data out to  $\sim 30\%$  reaction, conditions under which the subsequent reaction of PTAD with the diene-containing adducts does not contribute significantly to the disappearance of PTAD.<sup>2</sup>

# **References and Notes**

- (1) Supported in part by the donors of the Petroleum Research Fund, administered by the American Chemical Society. (2) D. J. Pasto and A. F.-T. Chen, J. Am. Chem. Soc., 93, 2562 (1971); D.
- J. Pasto, A. F.-T. Chen, and G. Blnsch, ibid., 95, 1553 (1973).
- (3) D. J. Pasto and A. F.-T. Chen, *Tetrahedron Lett.*, 2995 (1972).
   (4) D. J. Pasto and A. F.-T. Chen, *Tetrahedron Lett.*, 713 (1973).
- D. J. Pasto and J. K. Borchardt, J. Am. Chem. Soc., 96, 6944 (1974).
   D. J. Pasto, T. P. Fehlner, M. E. Schwartz, and H. F. Baney, J. Am.
- Chem. Soc., following paper in this issue
- G. S. Hammond, J. Am. Chem. Soc., 77, 334 (1955).
- (8)K. Fukui, T. Yonezawa, and H. Shingu, J. Chem. Phys., 20, 722 (1952); K. Fukui, T. Yonezawa, C. Nagata, and H. Shingu, ibid., 22, 1433 (1954)
- (9) C. F. Wilcox, L. M. Loew, and R. Hoffmann, J. Am. Chem. Soc., 95, 8193 (1973).
- (10) D. J. Pasto and D. Wampfler, Tetrahedron Lett., 1933 (1974)
- (11) M. E. Hendrick, J. A. Hardle, and M. Jones, Jr., J. Org. Chem., 36, 3061 (1971); T. B. Patrick, E. C. Haynie, and W. J. Probst, Tetrahedron Lett., 423 (1971); I. H. Sadler and J. A. G. Stewart, J. Chem. Soc., Perkin Trans. 2, 278 (1973).
- (12) H. D. Hartzler, J. Am. Chem. Soc., 83, 4990 (1961)
- (13) Compound 10 is apparently formed to some extent in all alkenylidenecyclopropane preparations via elimination of 3-chloro-3-methyl-1-butyne to 3-methylbut-3-en-1-yne followed by competitive reaction with the dimethylallenecarbene.
- (14) The  $\lambda_{max}$  of PTAD in the other solvents differed substantially from that In dichloromethane. The rates of the reactions in the other solvents were monitored at 542 nm using appropriate  $\epsilon$ 's for PTAD at that wavelength